


# More Precision

boreCONTROL LAB // System for non-contact bore hole inspection





#### Non-contact measurement of diameter in cylindrical geometries

boreCONTROL LAB is a system for non-contact measurement of diameter with  $\mu m$  precision and visual surface assessment. The tabletop device has been designed for applications in the test lab and in industrial environment. Typical applications are first article inspections or sampling inspection in production. The system is easy to use and delivers very precise information about the quality of a drilling or cavity in the diameter range from 4mm to 16mm.

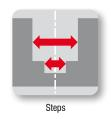
#### System design

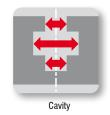
A granite base enables temperature stable and vibration-free measurements. The sensor consists of a quickly exchangeable sensor probe and a rotary drive. It is moved by a high precision linear stage in axial direction (z direction). Sensor probes for the diameters 4-10mm, 8-12.8mm and 10-16mm are available.

Measuring objects can be easily fixed and precisely positioned with a manual x-/y-table. The system is operated by an industrial tablet PC with intuitive software (PC and software are included).









## Measurement principle

The confocal-chromatic measurement principle is based on white light and offers following advantages:

- Non-contact measurement with a small light spot
- High resolution
- High dynamics (sampling rate up to 25kHz)
- Applicable for most diverse materials

## Features

- Non-contact measurement also on sensitive surfaces
- Fast set-up and operation cycles
- High precision and detailed information about dimensions & surface quality
- Patented temperature compensation

### Applications

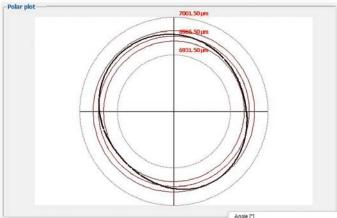
- Measurement of diameter
- Visual surface assessment
- R&D and quality assurance
- Measurement of precision parts in the sectors turning, milling, deep-drawing, injection moulding, etc.
- Applications in engineering, automotive, aircraft and medical industry










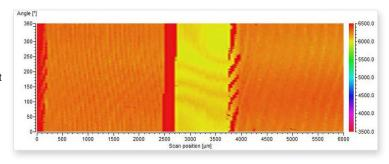




## Software

The included software provides following functions:

- Easy parameter setting for sensor & z-axis
- 2D plot of distance or intensity values for surface assessment
- Polar plot for visualization of diameter
- Table with measured values
- Export of log-file for further evaluation of measuring data
- Fast loading and saving of sensor settings





## Example:

Sampling rate: 10kHz, rotation frequency 10Hz  $\,\longrightarrow\,$  1,000 points per rotation

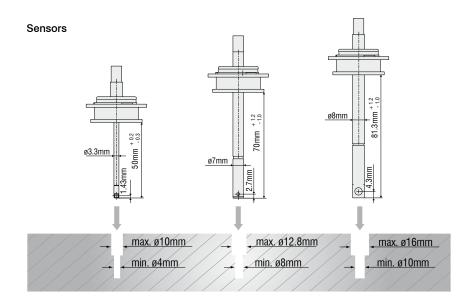
Sensor scans the surface while rotating:

A displacement of 10mm and 500 rotations generates 500,000 measuring points.

Scan duration: 50 seconds

Time needed for target positioning and centring < 1 min

## Technical data



	boreCONTROL LAB		
Dimensions (W x D x H)	700 x 600 x 1000mm		
Weight	approx. 95kg		
Supply voltage	100 240V / 5060Hz		
Accuracy of linear drive for z-axis	±0.2µm		
Accuracy of rotation unit	0.04°		
Temperature range	10°C 40°C		
Rotation frequency	0.1Hz 10Hz		
Included	Test device including industrial TabletPC & pre-installed Software		

Sensor lance	BCS2412-4/10	BCS2412-8/12,8	BCS2413-10/16
Measuring range Ø	4 - 10mm	8 - 12.8mm	10 - 16mm
Sampling rate	max. 25kHz	max. 25kHz	max. 25kHz
Diameter measurement spot 1)	38µm	31µm	31 <i>µ</i> m
Dynamic repeatability 2)	0.6µm	0.6μm	0.6µm
Linearity of Ø <sup>2)</sup>	±3µm	±3µm	±3µm

<sup>1)</sup> In the midrange

<sup>&</sup>lt;sup>2)</sup> Specified accuracy to the following general conditions:
100 repetitions; sampling rate 2.5kHz; engine speed 120 rpm; temperature drift: <1K/h; calibration ring DIN 2250, midrange; accuracy of center position ±50µm;
We will be pleased to check the technical feasibility of your measurement task.

## System Components

troller. The rotary drive is operated by the motor controller.

For customer specific applications the system components can be The sensor controller serves for set-up and signal processing. Via the purchased individually, boreCONTROL consists of a rotation mechanics Ethernet-interface, boreCONTROL provides a data packet with diswith a changeable sensor probe, a motor controller and a sensor con-tance, angle and intensity figures. For software development a SDK is included.

# BCM2410 rotating unit BCS241x sensor lance IFC2461(002) sensor controller BCC2410 motor controller Parameter set up and signal processing Controls the rotating unit Rotates the sensor lance in the Detects the geometry of an interior wall interior wall Data output via Ethernet Provides the sensor controller with angle information Available for different diameters

Software:

boreCONTROL SDK Software Development Kit for customer software integration (included in scope of supply)

Accessories:

Model Description

C2400/PT-x Optical-fibre cable (3m,5m,10m, customer-specific length up to 25m; optionally suitable for use with robots) PC2410-x Power supply and signal cable (3m, 5m,10m, customer-specific length up to 25m, optionally suitable

for use with robots)

SC2410-0.5 Synchronisation cable (0.5m) One-Click-Cleaner Cleans the optical connections

Optional accessories:

Model Description

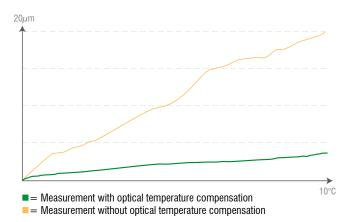
BCS2412-4/10 Dummy sensor For customer simulation of z movement during machine or robot setup BCS2412-8/12,8 Dummy sensor For customer simulation of z movement during machine or robot setup BCS2413-10/16 Dummy sensor For customer simulation of z movement during machine or robot setup

MA2400-45 Mounting adapter for rotating unit

Y adapter cable for encoder Cable for encoder signal input of customer-specific linear axis

(z movement of sensor) into the IFC2461 controller

PS2020 Power supply unit 24V / 2.5A



## Optical temperature compensation

Temperature fluctuations, which occur in everyday industrial operation can affect measurement results.

For highest precision and repeatability, Micro-Epsilon has developed a patented method to compensate temperature changes over the whole optical path in real-time with high dynamic.

## High performance sensors made by Micro-Epsilon



Sensors and systems for displacement and position



Sensors and measurement devices for non-contact temperature measurement



2D/3D profile sensors (laser scanner)



Optical micrometers, fibre optic sensors and fibre optics



Colour recognition sensors, LED analyzers and colour online spectrometer



Measurement and inspection systems





# SCIGATE AUTOMATION (S) PTE LTD

No.1 Bukit Batok Street 22 #01-01 Singapore 659592

Tel: (65) 6561 0488 Fax: (65) 6562 0588

Email: sales@scigate.com.sg Web: www.scigate.com.sg

Business Hours: Monday - Friday 8.30am - 6.15pm

