





SCIGATE AUTOMATION (S) PTE LTD

No.1 Bukit Batok Street 22 #01-01 Singapore 659592

Tel: (65) 6561 0488 Email: sales@scigate.com.sg Fax: (65) 6562 0588 Web: www.scigate.com.sg

Business Hours: Monday - Friday 8.30am - 6.15pm

More Precision.

optoNCDT ILR // Laser-optical distance sensors



Laser distance sensors

optoNCDT ILR



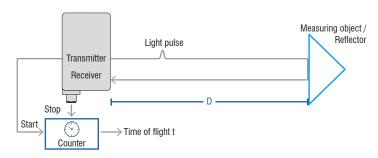
Laser distance sensors

optoNCDT ILR sensors are optoelectronic sensors for non-contact displacement, distance and also speed measurements. Their large measuring range enables to measure on critical surfaces such as, e.g., hot metals from a safe distance or to regulate large travel displacements. Wear-free measurements and thus a long service life are possible due to the non-contact measuring principle. Depending on the application, three sensor series are available focusing on different aspects (e.g., accuracy, measurement speed). These

sensors are designed for operation with and without reflector and are thus very flexible to use. Due to their robust construction and compact design, the ILR sensors are used indoors and outdoors for many different measurement tasks, both for static and moving measuring objects. The exact positioning of the sensor can be easily achieved by means of switchable sighting lasers or permanently visible measuring lasers.

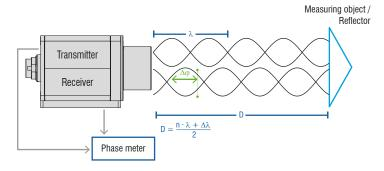
Time-of-flight principle

The ILR103x and 1191 sensors operate according to the time-of-flight measuring principle. A laser diode in the sensor produces short laser pulses that are projected onto the target. The light reflected from the target is recorded by the sensor element. The time of flight of the light pulse to the target and back determines the measurement distance. The integrated electronics in the sensor calculates the distance based on the time of flight and conditions the signal for analog and digital output. optoNCDT ILR sensors are resistant to ambient light.



Phase comparison measuring principle

The ILR2250 sensors operate according to the phase comparison principle. High frequency modulated laser light with low amplitude is transmitted to the target. Depending on the distance of the object, the distance changes the phase relationship between transmitted and received signal. Sensors of this principle work very precisely over measuring ranges up to 150 meters.



General information

Special features	4 - 5
Application examples	6 - 7

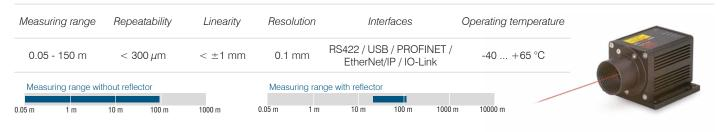
Compact and reliable laser distance sensor ILR103x/LC1

8 - 9

Measur	ing range	Repea	ntability	Linearity	Resolui	tion	Inter	faces	0	perating temperatu	ire	
0.2	- 50 m	<3	mm	< ±20 mm	1 mr	n		output / ng output		-30 +55 °C		
Measur 0.2 m	ring range wit	hout reflec	tor	1000 m	Measurii 0.2 m	ng range wit	h reflector	100 m	1000 m	10000 m		
0.E												

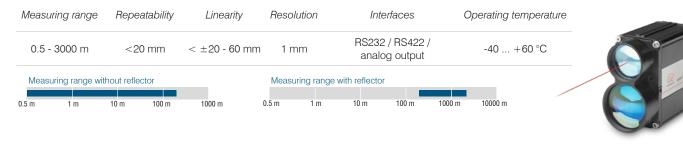
High-performance laser distance sensor for industrial applications ILR2250-100

10 - 11



High-performance laser distance sensor ILR1191-300

12 - 13



Accessories

Cables and interface modules 14 - 15

Laser distance sensors

optoNCDT ILR




- Very precise
- Compact and lightweight
- IO-Link
- Compatible with interface modules
- Integrated mounting plate
- Heating and increased temperature range
- Surface independent
- Comprehensive accessories

- Integral heating
- Speed measurement
- Very large measuring ranges

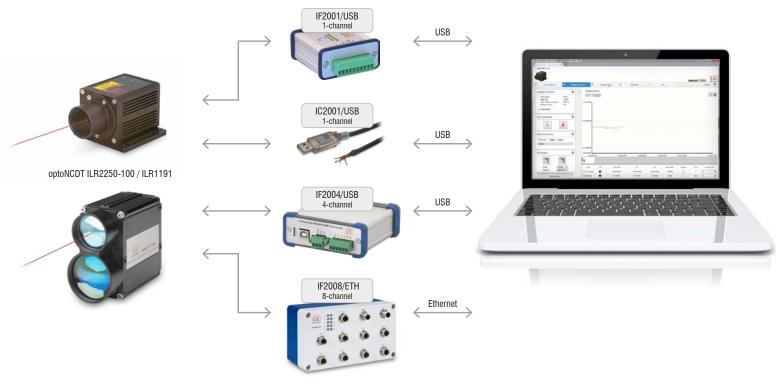
Industrial Ethernet Connection

The ILR2250-100 sensors can be easily connected to Industrial Ethernet controllers via the IF2030 interface module. The connection is made via the RS422 interface.



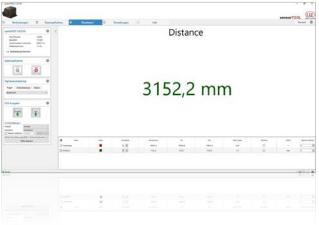
Parameter Setting via sensorTOOL

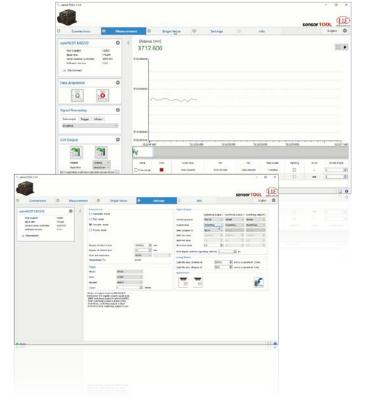
The numerous interface modules allow the optoNCDT ILR2250 and ILR1191 sensors to be addressed and parameterized via the sensorTOOL. This sensorTOOL also displays and visualizes a measurement chart.



- Data display and scaling via Ethernet and sensorTOOL
- CSV export
- Easy integration without admin rights on PC

The sensorTOOL can be accessed directly via the IF2001/USB, the IF2004/USB and the IF2008/ETH. Besides the parameterization of the sensor, measured values can be displayed, saved and exported.

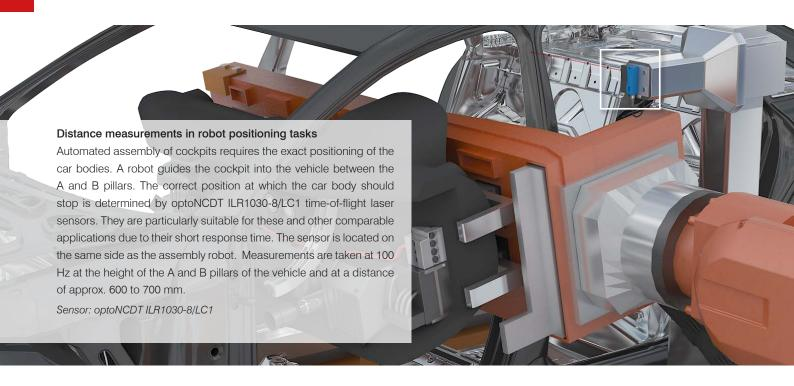




Measurement modes

- **AUTO mode**: For dark, reflective and distant targets this measurement mode optimizes the measurement frequency of the sensor and therefore provides the best results, even in difficult conditions.
- PRECISE mode: For highest accuracy this measurement mode provides precise distance values on well reflecting targets.
- **ACCURATE mode**: For high accuracy and tolerance in the event of distance changes.
- FAST mode: For fast measurements on moving objects and distance jumps this measurement mode detects object movements up to 1.6 m/s.

optoNCDT ILR Laser distance sensors: application examples



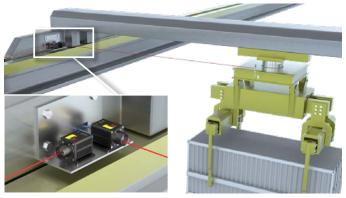


Diameter measurement of coils

Steel strip coils are mainly used in the processing industry, e.g., the automotive industry. When unwinding the coils, the diameter is continuously monitored by the ILR2250-100-IO in order to be able to determine the changeover time of the coil at an early stage. The IO-Link interface allows for the sensor to be integrated into automation systems. This enables precise and wear-free control of the production process.

Sensor: optoNCDT ILR2250-100-IO





Position control of indoor cranes

Single girder overhead traveling cranes, double girder bridge cranes and overhead traveling cranes are used in almost every logistics and production plants. The control of the crane system is based on the measurement values of highly accurate ILR2250-100 laser distance sensors from Micro-Epsilon, which are designed for large distances as well as fast distance changes. One sensor detects the change in distance of the main girder, and the second the movement of the trolley.

Sensor: optoNCDT ILR2250-100

Measurement and position detection of packages

Automation systems such as modern packaging machines require comprehensive information provided by the sensor technology directly from the machine. The detection of the exact position and size of the packages is carried out by the ILR1030 laser distance sensors from Micro-Epsilon. Thanks to laser class 1, they can be used directly without further protective measures. The short response time allows different testing and automation functions of the packaging machine.

Sensor: optoNCDT ILR1030-8/LC1



Roof and facade surveying with drones

Drones are often used to measure difficult-to-access areas and buildings. The ILR2250-100 is small and compact enough to be easily mounted on the drone.


Sensor: optoNCDT ILR2250-100



Filling level measurement in silos

Laser distance sensors from Micro-Epsilon continuously detect the filling level in silos. For smooth production and logistics processes, precise quantity measurements at storage locations for bulk goods or plastic granulates, for example, is a decisive factor. The ILR2250-100-H sensors are mounted on the lid of the silo and measure continuously towards the silo bottom. This reliable and automated detection of filling levels avoids production downtimes due to missing material.


Sensor: optoNCDT ILR2250-100-H



Fully automatic cross cutting of large slabs

After casting, the aluminum slabs are cut to the required length. The respective length of the slabs is measured continuously. The ILR2250-100 measures the entire length from the front directly onto the face of the slabs. Before sawing, the cut surface has scale and oxidation. After cutting, the face is bright and strongly shiny. The sensor is equipped with a filter glass and provides an optimal distance signal on the different surfaces.

Sensor: optoNCDT ILR2250-100 with filter glass




Diameter monitoring of seamless rolled rings

The processing metal industry uses a wide variety of metals, which are rolled seamlessly into large rings at temperatures of up to 1100 °C by forming. The diameter of the ring increases continuously due to the rolling process. As only minimal tolerances are permitted, the rolling process is continuously monitored by the ILR2250-100-H. Conventional sensors that are mounted close to the measuring object cannot withstand the extremely high temperatures, flaking scale and steam. The ILR2250-100 is ideally designed for this application thanks to the phase comparison method.

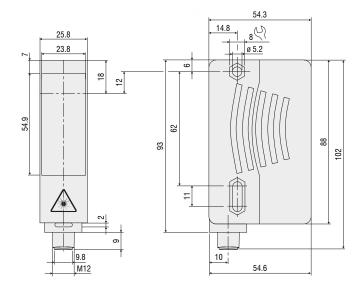
Sensor: optoNCDT ILR2250-100-H

Compact and reliable laser distance sensor

optoNCDT ILR 103x/LC1



The ILR103x/LC1 laser distance sensors operate according to the time-of-flight technology. Based on this technology, these sensors provide accurate, reliable and unambiguous as well as reproducible measurement results regardless of ambient conditions such as surface properties, dark colors or ambient light. The sensors use a measuring laser with laser class 1.



(dimensions in mm, not to scale)



optoNCDT ILR1030-8/LC1
Distance measurements in robot positioning tasks



Model		ILR1030-8/LC1		ILR1030-15/LC1		ILR1031-50/LC1		
Article number		7112	011.01	7112013.01 7112012.01			12.01	
		SMR	EMR	SMR	EMR	SMR	EMR	
	black 10 %	0.2 m	2.5 m	0.2 m	5 m	-		
Measuring range 1)	gray 18 %	0.2 m	3.5 m	0.2 m	6 m	-		
	white 90 %	0.2 m	8 m	0.2 m	15 m	-		
	Reflector film 2)	-		-		0.2 m	50 m	
Measuring rate				100	Hz			
Resolution				1 m	ım			
Linearity 3)				±25	mm			
Repeatability				<5 r	mm			
Temperature stability				≤ 0.25 r	mm / K			
Light source			5	Semiconductor laser <	< 1 mW, 660 nm (red)		
Laser class			Clas	ss 1 in accordance wi	th DIN EN 60825-1:2	007		
Typ. service life		85,000 h						
Permissible ambient light		50,000 lx						
Supply voltage		10 30 VDC						
Power consumption		< 1.5 W (24 V)						
Analog output		4 20 mA, short circuit- and overload-proof, (12 bit D/A, max. load 500 Ohm)						
Switching output				Q1/Q2 push-pull out	tputs (configurable)			
Connector		S	upply/signal: 4-pin M	12 screw/plug connec	tion (see accessories	s for connection cabl	e)	
Assembly				Through	bores			
Temperature range	Storage			-30 +70 °C (n	on-condensing)			
remperature range	Operation	-30 +55 °C (non-condensing)						
Shock (DIN EN 60068-2-27)		25 g / 6 ms in 3 axes						
Vibration (DIN EN 60068-2-6))	2 g / 10 2000 Hz						
Protection class (DIN EN 605	529)	IP67						
Material		Plastic housing ABS, plastic pane						
Weight		90 g						
Control and indicator elemen	nts	1x LED for power, 1x LED for switch signal 5-step rotary switch for the selection of switching thresholds and analog scaling Button for setting the switching threshold and analog scaling length 660 nm						
Special features	eatures -							

SMR = Start of measuring range, EMR = End of measuring range
The specified data apply for a consistent room temperature of 20 °C, sensor is continuously in operation. Measured on white, diffuse reflecting surface (reference ceramic)



ILR103x: Adjust analog output and switching output via touch keys

Spot diameter ILR103x/LC1



The ILR103x/LC1 sensors use a semiconductor laser of class 1. Devices of this laser class require no special safety precautions. They work with a semi-conductor laser with a wavelength of 660 nm (visible/red). Laser power is <1 mW.

¹⁾ Depends on the reflectivity of the target, ambient light interference and atmospheric conditions ²⁾ ILR-RF250 reflector film 250 x 250 mm; article no: 7966001 ³⁾ Statistical spread 2 σ

High-performance laser distance sensor for industrial applications optoNCDT ILR2250-100





With the optoNCDT ILR2250-100, Micro-Epsilon presents a new powerful laser distance sensor. The sensor is designed for operation with or without reflector film, which is used depending on the distance and ambient conditions. The sensor measures large distances up to 100 m without contact and provides best results even on challenging (dark, structured or weakly reflecting) surfaces. The measuring range can be extended up to 150 m by attaching a reflector film to the measuring object.

Thanks to the integrated AUTO measurement mode, precise and reliable measurements can be made even on dark, partially reflecting and distant targets. A simple and fast alignment of the sensor is made possible by the integrated mounting plate with 4 set screws.

The ILR2250-100 laser distance sensors provide reliable results even under harsh conditions. They are protected against dust and splashes

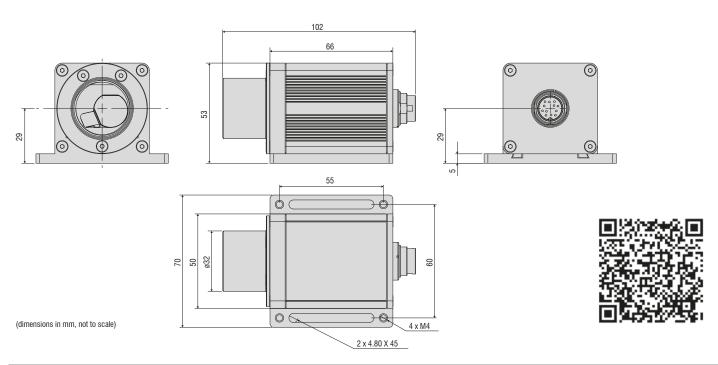
of water thanks to the robust design in an IP65 certified die-cast aluminum housing. Compact size combined with low weight opens up new fields of application particularly in factory and plant automation, as well as in drone applications for distance measurement from the air.

New: ILR2250-100-IO with IO-Link

The ILR2250-100-IO model is equipped with an IO-Link interface. The IO-Link communication standard simplifies data communication while reducing the commissioning time of the sensor.

New: ILR2250-100-H with integrated heating

The ILR2250-100-H option has an integrated heating and cooling element that enables operation in the temperature range of -40 $^{\circ}$ C to +65 $^{\circ}$ C. This allows the sensors to be used permanently outdoors.



Model		ILR2250-100	ILR2250-100-H	ILR2250-100-IO		
Article number		7112015	7112015.200	7112016		
		SMR		EMR		
	black 6 %	0.05 m		30 m		
Measuring range 1)	gray 40 %	0.05 m		70 m		
	white 80 %	0.05 m		100 m		
	Reflector film 2)	35 m		150 m		
Measuring rate			20 Hz			
Resolution			0.1 mm			
Linearity			< ±1 mm ³⁾			
Repeatability 4)			$<$ 300 μ m			
Temperature compensation	on	-10 +50 °C	-40 +65 °C	-10 +50 °C		
Light source			Semiconductor laser < 1 mW, 655 nm (red)		
Typ. service life			50,000 h			
Laser class		Clas	ss 2 in accordance with DIN EN 60825-1: 20	15-07		
Permissible ambient light						
Supply voltage		10 30 VDC	24 30 VDC	10 30 VDC		
Power consumption		< 1.5 W (24 V)	< 10 W (24 V)	< 1.5 W (24 V)		
Signal input		Tr	-			
Digital interface		RS422 / USB ⁵⁾ / PRO	IO-Link 1.1; process data, parameter set up and diagnostics			
Analog output		4 20 mA (16 bit, freely scale	-			
Switching output		Q1 / Q2 / Q3	Q1 / Q2 / Q3 (configurable) included in IO-Link process data			
Connector		Supply/signal: 12-pin M (see accessories	Supply/signal: 5-pin M12 screw/plug connection (see accessories for connection cable)			
Assembly		Screwing and adjustment on sensor base plate				
	Storage		-25 +70 °C (non-condensing)			
Temperature range	Operation	-10 +50 °C (non-condensing)	-40 +65 °C (non-condensing)	-10 +50 °C (non-condensing)		
Shock (DIN EN 60068-2-29)		15 g / 6 ms in 3 axes, in 3 directions, 1000 shocks each				
Vibration (DIN EN 60068-2-6)		15 g / 10 500 Hz in 3 axes, 10 cycles each				
Protection class (DIN EN 60529)		IP65				
Material		Aluminum housing				
Weight		approx. 265 g	approx. 270 g	approx. 265 g		
Control and indicator elem	nents	5x LEDs for power, signal strength and switching outputs	5x LEDs for power, signal strength, heating and switching outputs	5x LEDs for power, signal strength and switching outputs		
Special features		4 measurement-specific operating modes via sensorTOOL 4 measurement-specific o modes via IO-Link				

SMR = Start of measuring range, EMR = End of measuring range

The specified data apply for a consistent room temperature of 20 °C, sensor is continuously in operation. Measured on white, diffuse reflecting surface (reference ceramic)

- ¹⁾ Depends on the reflectivity of the target, ambient light interference and atmospheric conditions
- $^{\rm 2)}$ ILR-RF210 reflector film 210 x 297 mm; article no: 7966058
- $^{5)}$ Measured in the range of 0.05 ... 20 m; statistical spread 2 σ $^{6)}$ Measurement frequency of 20 Hz, moving average 10 $^{5)}$ Connection via interface module (see accessories)

EtherNet/IP PROFU[®] NET

Oval spot diameter ILR2250-100





Analog **RS422 IO-Link** inside

The ILR2250 sensor works with a semiconductor laser at a wavelength of 655 nm (visible/red). Laser power is <1 mW. The sensors fall within laser class 2. Devices of this laser class require no special safety precautions.

High-performance laser distance sensor for industrial applications

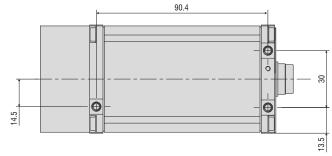
optoNCDT ILR1191-300



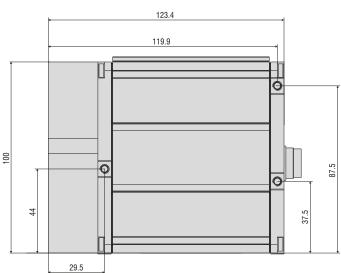
optoNCDTILR1191 sensors are optoelectronic sensors for non-contact distance and speed measurement in industrial applications. The sensor is designed for very large measuring ranges, with and without reflector. Due to the very high measuring rate of the sensor, moving objects can be measured easily. The sensor operates according to the laser pulse time-of-flight principle and is therefore particularly

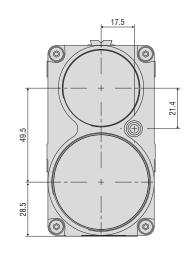
well suited to applications with large distances. Commissioning of the sensor is straightforward due to a variety of interfaces and easy installation options. For outdoor use, the optoNCDT ILR 1191 is equipped with integral heating and protected to IP67.

Models with serial interface



(dimensions in mm, not to scale)







Model		ILR1191-300				
Article number		7112010				
		SMR	EMR			
	black 6 %	8 m	150 m			
Measuring range 1)	gray 10 %	0.5 m	200 m			
	white 90 %	0.5 m	300 m			
	Reflector film 4)	0.5 m	3,000 m			
Measuring range/speed		0	100 m/s			
Magazzina rata	Distance measurement	2,000 Hz				
Measuring rate	Speed measurement	80 Hz				
Resolution		1	mm			
Linearity ²⁾			urement output 100 Hz); surement output 2 kHz)			
Repeatability 3)		<2	20 mm			
Temperature stability		≤ 20	ppm / K			
Measuring I		Semiconductor laser < 1 mW, 905 nm (infrared)				
Light source	Sighting laser	Semiconductor laser < 1 mW, 635 nm (red)				
Laser class	Measuring laser	Class 1 in accordance with DIN EN 60825-1:2014				
Laser Class	Sighting laser	Class 2 in accordance with DIN EN 60825-1:2014				
Permissible ambient light		50,	000 lx			
Supply voltage		10 30 VDC				
Power consumption		< 5 W (< 11.5 W with heating)				
Signal input		Tr	igger			
Digital interface		RS232; RS422 (max 230.4 kBaud)				
Analog output		4 20 m	A (16 Bit DA)			
Switching output		Q1 / Q2 (ı	max 200 mA)			
Connector			for supply/RS232/RS422; le see accessories)			
Assembly		Through	-holes M4x6			
Tomporatura rango	Storage	-40	. +70 °C			
Temperature range	Operation	-40 +60 °C				
Shock (DIN EN 60068-2-29)		15g / 6 ms in 3 axes, 1000 shocks				
Vibration (DIN EN 60068-2-6)	10 g / 10 500 Hz in 3 axes, 10 cycles each				
Protection class (DIN EN 609	529)	IP67				
Material		Aluminum housing				
Weight	00 g					
Control and indicator elemen	nts	5x LEDs for target, status, switching state and link				
Special features			-			

SMR = Start of measuring range, EMR = End of measuring range
The specified data apply for a consistent room temperature of 20 °C, sensor is continuously in operation. Measured on white, diffuse reflecting surface (reference ceramic)

Spot diameter ILR1191

measuring laser					5128 mm ø3007 mm
	10 m	75 m	125 m	300 m	3000 m

Article description ILR 1191 - 300 (0 x) Serial interface - 1 = RS232 2 = RS422

optoNCDT ILR 1191 use a semiconductor class 1 laser (operating mode) and a semiconductor class 2 laser (setup mode). Devices of this laser classes require no special safety precautions.

¹⁾ Depends on the reflectivity of the target, ambient light interference and atmospheric conditions

²⁾ Statistical spread 2 σ

³⁾ Measurement frequency of 100 Hz, moving average 10 ⁴⁾ ILR-RF250 reflector film 250 x 250 mm; article no: 7966001

Accessories

optoNCDT ILR

Accessories optoNCDT ILR103x/LC1

Connection	Interface modules	Connection cables	Sensor	Accessories
Supply/PLC Power supply unit PS2031 Art. no.: 2420096		Supply and output cable Art. no.: 2901232 (2 m) 2901233 (2 m, 90°) 2901234 (5 m) 2901235 (5 m, 90°) 2901268 (10 m, 90°) 29011248 (10 m)	70	Reflector 250 x 250 mm Art. no.: 7966001
Digital output/Ethernet	IF1032/ETH Art. no.: 2420066			

Accessories optoNCDT ILR2250-100 / ILR2250-100-H / ILR2250-100-IO

Connection	Interface modules	Connection cables	Sensor	Accessories
Supply/PLC Power supply unit PS2031 Art. no.: 2420096	IF2030 for PROFINET	Supply and output cable Art. no.: 2901524 (3 m) 2901239 (3 m, 90°) 2901573 (5 m) 2901240 (5 m, 90°) 2901236 (10 m) 2901241 (10 m, 90°) 2901237 (20 m) 2901242 (20 m, 90°)	ILR2250-100 ILR2250-100-H	Reflector 210 x 297 mm Art. no.: 7966058
	Art. no.: 2420087 IF2030 for EtherNet/IP Art. no.: 2420088	2901238 (30 m) 2901243 (30 m, 90°)		Art. no.: 7966062
Digital output/Ethernet	IF2001/USB Art. no.: 2213025			Protective glass Art. no.: 7966061
	IC2001/USB Art. no.: 2213041			
	IF1032/ETH Art. no.: 2420066			Filter glass Art. no.: 7966063 ILR-NDF 0.75 7966066 ILR-NDF 0.5 7966068 ILR-NDF 0.9
	IF2004/USB Art. no.: 2213024	Art. no.: 29011342 (3 m) 29011347 (5 m) 29011348 (10 m) 29011372 (20 m) 2x 2901528 (0.3 m)		TOURS LINE OF
PLC Ethernet	IF2008/ETH for 8 sensors Art. no.: 2213030	Art. no.: 29011107 (5 m) 29011398 (3 m)		
	Power Digital I/O	IO-Link standard cable Art. no.: 29011362 (5 m) 29011363 (10 m) 29011364 (15 m)	ILR2250-100-IO Sensor + adapter cable (0.3 m) IO-Link inside	

Accessories

optoNCDT ILR

Accessories optoNCDT ILR1191-300

Connection	Interface modules	Connection cables	Assembly	Accessories
Supply/PLC Power supply unit PS2031 Art. no.: 2420096		Supply and output cable Art. no.: 2901524 (3 m) 2901239 (3 m, 90°) 2901273 (5 m) 2901240 (5 m, 90°) 2901236 (10 m) 2901241 (10 m, 90°) 2901237 (20 m) 2901242 (20 m, 90°) 2901238 (30 m)	Electrical connections Target Status O1 O2 Link Supply / RS232/422	Reflector 250 x 250 mm Art. no.: 7966001
Digital output/Ethernet	IF2001/USB Art. no.: 2213025 IF1032/ETH Art. no.: 2420066	2901243 (30 m, 90°)	o	Mounting plate Art. no.: 7966014 Protection tube Art. no.: 7966016
				Alignment aid Art. no.: 7966060

Sensors and Systems from Micro-Epsilon



Sensors and systems for displacement, position and dimension



Sensors and measurement devices for non-contact temperature measurement



Measuring and inspection systems for quality assurance



Optical micrometers, fiber optics, measuring and test amplifiers



Color recognition sensors, LED Analyzers and inline color spectrometers



3D measurement technology for dimensional testing and surface inspection