





Digital Measurement System

Digital Linear Measuring Transducers

Features

- Accuracy to <1 µm (0.00004 in)
- Excellent repeatability 0.05 µm (0.000002 in)
- Measurement ranges 0.5 to 20 mm
- Precision linear bearings life 100 million cycles
- Very Low tip force <0.18 N
- Uses Orbit® 3 Digital Measurement System for
 - Fast data rates
 - Simple connectivity
 - Multiple sensors on one network



Description

Solartron Metrology's Orbit® 3 Measurement System using Solartron Contact Measurement Transducers provides a cost effective solution for a wide range of gauging, measuring or positioning in diverse industries. Whether in the laboratory or in a manufacturing environment, Solartron Metrology's extensive range of spring actuated, pneumatic and feather touch transducers offer a solution to most applications.

A **reliable transducer** is essential to any data collection and measurement system. All Solartron transducers are designed to generate reliable data not just from new but after millions of cycles of operation. This requires close attention to detail in design and materials as well as considerable investment in state-of-the-art machines to produce bearings, which are the heart of the transducer. Solartron Metrology has complete control in-house over all aspects of the design and manufacture of a wide range of linear bearing assemblies and transducers.

The **Solartron Orbit® 3 Network** is a fully formed digital measurement system that makes it simple to interconnect Solartron Digital contact and non contact transducers and other 3rd party transducers to a computer or PLC., Simple connectivity up to 150 transducers on one network with a wide range of network controllers including USB and Ethernet. See the **Orbit® 3 datasheet** for further details

Customised or special products will always be considered when there is not an exact fit in our standard product range. See our specialist probe data sheets special measurement transducers including flexures and block gauges.

Precision. Quality. Reliability

www.solartronmetrology.com • sales.solartronmetrology@ametek.com

EDCR number: 21399 Issue number: 14\08 Datasheet number: 503244









Digital Linear Measuring Transducers



Standard DP Spring Push

- 0.5, 1, 2, 5, 10, and 20mm measuring ranges
- 0.7 N Tip Force
- IP 65 rating



Standard DP Pneumatic Push

- 2, 5, 10, and 20mm measuring ranges
- 0.7 N Tip Force
- IP 65 Rating
- Vacuum retract also available



DJ Pneumatic Jet

- · 2, 5, and 10 mm measuring ranges
- Actuation by an inbuilt piston, independent of gaiter. Air exits via side port.
- 0.7 N Tip Force



DT Feather Touch

- As low as 0.18 N Tip Force
- Ideal for glass, electronics, and delicate surfaces
- 2, 5, 10, and 20mm measuring ranges
- Available in both spring and pneumatic



DT30 Feather Touch

- 30mm mechanical travel, with measuring range at end of travel
- 5 and 10mm measuring ranges
- As low as 0.18 N Tip Force



DW Ultra Feather Touch

- · Low 0.03 to 0.06 N of tip force
- · Ideal for delicate surfaces
- 10 mm measuring range
- Available in both spring and pneumatic
- Not ideal for sideload applications



D6J 6mm Narrow Body

- Thinner 6mm diameter profile
- · 2mm spring available
- 5 and 10mm measuring range available
- Not ideal for sideload applications



DZ Ultra Short

- · Short length probe
- 1 or 2mm measuring range

Precision. Quality. Reliability

www.solartronmetrology.com • sales.solartronmetrology@ametek.com

EDCR number: 21399 Issue number: 14\08 Datasheet number: 503244







Digital Linear Measurement Transducers / Gauging Probes

Features

- Accuracy to <1 µm
- Excellent repeatability 0.05 µm
- Measurement ranges 0.5 to 20 mm.
- Precision linear bearings life 100 million cycles
- Very low tip force <0.18 N
- Spring push, pneumatic or vacuum retract
- Excellent magnetic screening makes the Digital Probe immune from external interference



Transducer hard wired to Orbit® 3 Conditioning Electronics for best accuracy

Standard DP Transducer / Spring Gauging Probe

The standard DP range of Solartron Push transducers / probes has become the workhorse for the gauging industry. Very high resolution, excellent repeatability and accuracy coupled with high data rates comes as standard. Long life precision bearings, and an IP65 rating ensure that the transducers maintain their performance for millions of cycles. Pneumatic transducers are ideal for use in automatic gauging applications or for accessing details that would be difficult or impossible to reach with spring push transducers. With no side load applied at the contact tip, pneumatic probes ensure excellent repeatability and long life.

Special Low Force Feather Touch Transducers / Gauging Probes

Feather Touch transducers have been designed especially to gauge or measure delicate surfaces such as car windscreens, pharmaceutical bottles, electro-mechanical components and plastic parts. Whereas a traditional transducer exerts a tip force of approximately 0.7N, the Feather Touch exerts a mere 0.18N when used in the horizontal position. This reduction is achieved by replacing the gaiter with a close tolerance gland. On pneumatic versions the air leakage through the gland is restricted to less than 2.5 ml per second at 1 bar to minimise the possibility of contamination to the surface being gauged. Despite the low volume of air flow the bearing within the probe is constantly purged, avoiding the build up of dust (use of filtered air is recommended). The ultra feather touch probe has a tip force of between 0.03 and 0.06N

Replaceable nylon tips are used to guard against surface damage, although, for measuring hot glass, tungsten carbide tips can be fitted. Optional woven nylon or steel braid covering on the cable provides additional protection for applications where down time is critical.

For ultimate low force, Feather Touch Probes can be supplied without a spring. Forward and return movements are activated by pneumatic/vacuum retract, but adjustment of air pressure allows all probes to have identical tip force, constant over the entire measurement range. If the probe is mounted vertically (tip up), retraction is by the dead weight of the moving parts, eliminating the need for vacuum.

Jet (J Type) Pneumatic Transducer / Gauging Probe

J Type probes are similar to standard pneumatic transducers except that actuation is by an inbuilt piston. High tip forces are available but as air is vented through a port close to the front of the probe, they have a lower IP rating. These probes will continue to operate even if the gaiter becomes punctured.

www.solartronmetrology.com • sales.solartronmetrology@ametek.com

EDCR number: 21399 Issue number: 14\08 Datasheet number: 503244







Digital Linear Measurement Transducers / Gauging Probes With In Line Connector

Features

- · Same high performance as Standard Digital probe.
- •In Line Connector makes installation easy as the Probe can be separated from the electronics
- Small Diameter Connector for ease of installation.
- Connector has IP67 rating



Description

A complimentary range to the standard hard wired digital gauging transducers. The digital transducer and Orbit® 3 electronics are connected with an in line connector. The in line connector can be mounted close to the probe so that the probe can be replaced without having to unthread/thread the cable. It can also be mounted on the Orbit® 3 electronics module.

Solartron Metrology uses a dedicated digital probe which has much better screening for magnetic and electrical immunity. The in line connector feature allows flexibility while maintaining a very high resolution. excellent linearity and a high data speed of the Orbit® 3 system. Probes can be replaced without any reprogramming of the controlling software.

Small diameter of the connector allows easier threading through a machine for replacement. It has a lightweight, corrosion resistant glass reinforced thermoplastic body, with IP67 protection against dust and water ingress.



Orbit® ACS is a specific range of products which integrate contact and non contact linear measurement transducers with an electronics module that includes an integral display. These products are excellent for a small number of measuring points, are stand alone (i.e. do not require PSIMs or Orbit® Controllers) and have an integral Modbus and ASCII interface plus flexible discrete I/O.

See separate Orbit® ACS datasheet for more details.













Technical Specification

Standard Spring Push and Pneumatic, Feather Touch and In Line Connector

Products (Dia 8h6)	۱
------------	----------	---

Spring Push Axial Cable
Spring Push Radial Cable
Spring Push Axial Cable Feather Touch
Spring Push Radial Cable Feather Touch
Pneumatic Axial Cable
Pneumatic Radial Cable
Pneumatic Axial Cable Feather Touch
Pneumatic Radial Cable Feather Touch

DP/0.5/S	DP/1/S	DP/2/S	DP/5/S	DP/10/S	DP/20/S	DP10/2S
		DPR/2/S	DPR/5/S	DPR/10/S	DPR/20/S	DPR10/2/S
		DT/2/S	DT/5/S	DT/10/S	DT/20/S	DT10/2S
		DTR/2/S	DTR/5/S	DTR/10/S	DTR/20/S	DTR10/2S
		DP/2/P	DP/5/P	DP/10/P	DP/20/P	DP10/2S
		DPR/2/P	DPR/5/P	DPR/10/P	DPR/20/P	DPR10/2/P
		DT/2/P	DT/5/P	DT/10/P	DT/20/P	DT10/2S
		DTR/2/P	DTR/5/P	DTR/10/P	DTR/20/P	DTR10/2S

Measurement Performance

0.5	1	2	5	10	20	2
0.05	0.05	0.05	0.05	0.06	0.7	0.05
N/A	0.2	0.2	0.15	0.15	0.15	0.2
0.1	0.15	0.15	0.15	0.15	0.15	0.15
0.05	0.05	0.05	0.05	0.07	0.07	0.05
0.01	0.01	0.01	0.05	0.05	0.1	0.01
0.03	0.15	0.15	0.15	0.15	0.15	0.15
0.05	0.35	0.85	0.85	0.85	0.85	8.85
0.7	0.7	0.7	0.7	0.7	0.7	0.7
0.3	0.3	0.3	0.3	0.3	0.3	0.3
N/A	N/A	0.7	0.7	0.7	0.7	0.7
N/A	N/A	2.6	2.6	2.6	2.6	2.6
N/A	N/A	0.18	0.18	0.18	0.18	0.18
N/A	N/A	1.1	1.1	1.1	1.1	1.1
N/A	N/A	0.85	0.85	0.85	0.85	0.85
0.01	0.01	0.01	0.01	0.01	0.01	0.01

Environmental

Sealing for Probe
Sealing for Probe Interface Electronics
Storage Temperature (°C)
Probe Operating Temperature with Gaiter (°C)
Probe Operating Temperature without Gaiter (°C)
Electronics Operating Temperature (°C)
EMC Emissions
EMC Immunity
Probe Life

IP65 with gaiter or IP50 without gaiter
IP43 for module and TCON
-20 to +80
+5 to +80
-10 to +80
0 to 60
EN61000-6-3
EN61000-6-2
100 million cycles (no side load), > 10 million cycles in
most applications

Material

Probe Body
Probe Tip (options)
Gaiter (Note 6)
Cable
Electronics Module

Stainless Steel
Nylon, Ruby, Silicon Nitride, Tungsten Carbide
Fluoroelastomer or Silicon
PUR
ABS

Electronics Interface (Orbit®3)

Orbit®3 Interface Options Reading Rate Bandwidth of Electronics (Hz) user selectable Power USB, Ethernet, RS232 3906 readings per second 460, 230, 115, 58, 29, 14, 7,4 5±0.25 VDC @ 0.06A typical

Note 1: Accuracy 0.1 µm or % reading whichever greater

Note 2: Repeated operation against a carbide target with side load applied to the bearing using max-min

Note 3: Repeated operation against a carbide target standard deviation from average (68%)

Note 6: Different gaiter materials available for specific applications - Fluoroelastomer standard option

 $www.solartronmetrology.com \bullet sales.solartronmetrology@ametek.com$

EDCR number: 21399 Issue number: 14\08 Datasheet number: 503244





Ultra Feather Touch

Extreme low tip force transducer / gauging probe

Features

- •Ultra low 0.03 N 0.06 N tip force
- •0.06% of reading accuracy
- Compact package
- Different tips available, including Nylon, Ruby and Flat

Description

Solartron Metrology, now offers the Ultra Feather Touch probe, a sensor with so light a tip force, $0.03-0.06\,\mathrm{N}$ (3-6 grams), it is a viable alternative to a non-contact sensor. With various tips available in ruby and nylon, the UFT is already being used to check glass, rubber, semi-conductor wafers and other delicate materials.

Like other Solartron probes, the 10 mm stroke UFT carries an ultra precise 0.06% of reading accuracy, along with a 0.15 μm repeatability, and 0.01 μm resolution. A laser or other non-contact sensor with those stats would cost considerably more. Also, its compact 8 mm diameter package enables more points within small areas to be measured.

The Solartron Ultra Feather Touch probe is available in both spring and pneumatic, and will connect with Orbit® 3 and Orbit® ACS systems.


Please note, the Ultra Feather Touch, due to the lighter, thinner stem does, does not respond well to sideloads.







UFT checking a cell phone screen



UFT checking Hard Disk Drive casing

Precision. Quality. Reliability

www.solartronmetrology.com • sales.solartronmetrology@ametek.com

EDCR number: 20699 Issue number: C Datasheet number: 503115





Technical Specification
Ultra Low Tip Force Transducer / Gauging Probe

Products	(Dia 8h6)
----------	-----------

Spring Push Axial Cable	DW/10/S
Pneumatic Axial Cable	DW/10/P
Measurement Performance	

Measurement Range (mm)
Accuracy (% of Reading) (Note 1)
Accuracy (% of Reading) (Note 1) - with In line Connector
Repeatability (worst case) µm (Note 2)
Repeatability (typical) µm (Note 3)
Resolution (µm)
Pre Travel (mm)
Post Travel (mm)
Tip Force (N) at Middle of Range ±20%
Spring Push
Pneumatic at 0.4 bar
Temperature Coefficient %FS/°C

10	
0.06	
0.15	
0.15	
0.05	
0.01	
0.15	
0.85	
0.03 to 0.06	
0.03 to 0.06	
0.01	

Environmental

Sealing for Probe
Sealing for Probe Interface Electronics
Storage Temperature (°C)
Probe Operating Temperature
Electronics Operating Temperature (°C)
EMC Emissions
EMC Immunity
Probe Life

IP50
IP43 for module and TCON
-20 to +80
-10 to +80
0 to 60
EN61000-6-3
EN61000-6-2
> 10 million cycles with minimum side load applied.

Material

Probe Body	
Probe Tip (options)	
Cable	
Electronics Module	

Stainless Steel		
Nylon, Ruby, Silicon Nitride, Tungsten Carbide		
PUR		
ABS		

Electronics Interface (Orbit®3)

Orbit®3 Interface Options	
Reading Rate	
Bandwidth of Electronics (Hz) user selectable	

USB, Ethernet, RS232 3906 readings per second 460, 230, 115, 58, 29, 14, 7,4

Note 1: Accuracy 0.1 μm or % reading whichever greater

Note 2: Repeated operation against a carbide target with side load applied to the bearing using max-min

Note 3: Repeated operation against a carbide target standard deviation from average (68%)







Miniature Digital Linear Measurement Transducers / Gauging Probes

Features

 Same high performance as Standard Digital Transducer / Gauge Probe

Narrow 6 mm diameter body

- Ultra short
- 1, 2, 5 and 12 mm measuring ranges
- Excellent repeatability
- Very compact and robust
- Changeable tips



Description

A novel approach to high performance yet compact Measuring and Gauging Transducers

The lack of space to fit a transducer is often a problem for gauge builders and test engineers alike. Very small transducers have usually meant a reduction in performance and / or life expectancy, but that has now changed.

Solartron Metrology has taken a novel but practical route to solving the problem of close proximity gauging to produce the D6J / D6P range of narrow body Transducers / Gauging Probes.

Up to 25% reduction in diameter over conventional transducers has been achieved yet performance and life expectancy has been maintained, due to a completely new approach to the construction of gauge probes. Long life precision bearings ensure that probes maintain their performance for millions of cycles.

Where body length is a driving factor, the DZ range offers an alternative with up to 50% reduction in length over conventional 1mm and 2mm measuring transducers has been achieved yet performance and life expectancy has been maintained due to a completely new approach to the construction of the transducer.

The position detection system in a traditional transducer normally sits behind the bearing. A reduction in overall length of a transducers normally achieved by reducing the size of a bearing, which in turn affects the life or accuracy. Solartron's novel approach of fitting a specially designed position detector inside a Ball Sleeve Bearing enables the gauge builder to install extremely compact transducers without compromising on performance.





Technical Specification: Narrow Body Diameter Transducers

Spring Push Axial Cable	D6P/2/S	D6P/5/S	N/A
Pneumatic Axial Cable	D6J/2/P	D6J/5/P	D6J/12/P

Measurement Performance

Measurement Range (mm)	2	5	12
Accuracy (% of Reading) (Note 1)	0.05	0.05	0.10
Repeatability (worst case) µm (Note 2)	0.15	0.15	0.50
Repeatability (typical) µm (Note 3)	0.05	0.05	0.25
Resolution (µm)	0.01	0.05	0.10
Pre Travel (mm)	0.15	0.15	0.15
Post Travel (mm)	0.85	0.85	0.85
Tip Force (N) at Middle of Range ±20%			
Spring Push	0.7	0.7	N/A
Pneumatic Jet at 0.9 bar	0.7	0.7	N/A
Pneumatic Jet at 1 bar	N/A	N/A	0.7
Temperature Coefficient %FS/°C	0.01	0.01	0.01

Environmental

Livii diiiidikai	
Sealing for Probe	IP65 with gaiter or IP50 without gaiter
Sealing for Probe Interface Electronics	IP43 for module and TCON
Storage Temperature (°C)	-20 to +80
Probe Operating Temperature with Gaiter (°C)	+5 to +80
Probe Operating Temperature without Gaiter (°C)	-10 to +80
Electronics Operating Temperature (°C)	0 to 60
EMC Emissions	EN61000-6-3
EMC Immunity	EN61000-6-2

Material

Material	
Probe Body	Stainless Steel
Probe Tip (options)	Nylon, Ruby, Silicon Nitride, Tungsten Carbide
Gaiter (Note 6)	Fluoroelastomer or Silicon
Cable	PUR
Electronics Module	ABS

Electronics Interface (Orbit®3)

Orbit®3 Interface Options	USB, Ethernet, RS232
Reading Rate	3906 readings per second
Bandwidth of Electronics (Hz) user selectable	460, 230, 115, 58, 29, 14, 7,4
Power	5±0.25 VDC @ 0.06A typical

Note 1: Accuracy 0.1 µm or % reading whichever greater

Note 2: Repeated operation against a carbide target with side load applied to the bearing using max-min

Note 3: Repeated operation against a carbide target standard deviation from average (68%)

Note 6: Fluoroelastomer on 2mm, Silicon on 5 and 12 mm





Technical Specification: Ultra Short Transducers

Products (Dia 8h6)

Spring Push Axial Cable	DZ/1/S	DZ/2/S
Spring Push Radial Cable	DZR/1/S	DZR/2/S

Measurement Performance

Measurement Range (mm)
Accuracy (% of Reading) (Note 1)
Repeatability (worst case) µm (Note 2)
Repeatability (typical) µm (Note 3)
Resolution (µm)
Pre Travel (mm)
Post Travel (mm)
Tip Force (N) at Middle of Range ±20%
Spring Push
Temperature Coefficient %FS/C

2
0.1
0.15
0.05
0.01
0.15
0.35
0.7
0.01

Environmental

Sealing for Probe				
Sealing for Probe Interface Electronics				
Storage Temperature (°C)				
Probe Operating Temperature with Gaiter (°C)				
Probe Operating Temperature without Gaiter (°C)				
Electronics Operating Temperature (°C)				
EMC Emissions				
EMC Immunity				

IP65 with gaiter
IP43 for module and TCON
-20 to +80
+5 to +80
-10 to +80
0 to 60
EN61000-6-3
EN61000-6-2

Material

Probe Body	
Probe Tip (options)	
Gaiter (Note 6)	
Cable	
Electronics Module	

Stainless Steel			
Nylon, Ruby, Silicon Nitride, Tungsten Carbide			
Fluoroelastomer			
PUR			
ABS			

Electronics Interface (Orbit®3)

Orbit®3 Interface Options
Reading Rate
Bandwidth of Electronics (Hz) user selectable
•

USB, Ethernet, RS232		
3906 readings per second		
460, 230, 115, 58, 29, 14, 7,4		

Note 1: Accuracy 0.1 µm or % reading whichever greater

Note 2: Repeated operation against a carbide target with side load applied to the bearing using max-min

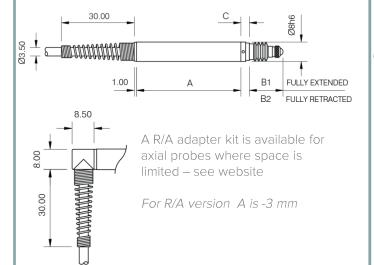
Note 3: Repeated operation against a carbide target standard deviation from average (68%)





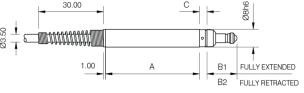
Standard Spring Push DP/S

	DP/2/S	DP10/2/S	DP/5/S	DP/10/S	DP/20/S
Α	47.50	75.00	66.40	90.50	127.00
С	2.00	4.00	2.00	2.00	3.00
B1	13.90	24.40	17.40	25.40	44.90
B2	10.90	14.40	11.40	14.40	23.90



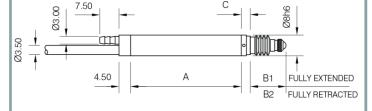
Feather Touch Spring Push DT/S

	DT/2/S	DT/5/S	DT/10/S	DT/20/S	
Α	47.50	66.40	90.50	127.00	
С	2.00	2.00	2.00	3.00	
B1	13.90	17.40	25.40	33.90	
B2	10.90	11.40	14.40	12.90	

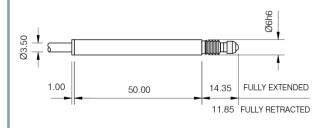


Vacuum Retract (DP/V)

		DP/2/V	DP/5/V	DP/10/V	DP/20/V
A	4	46.00	65.00	96.00	127.00
	2	2.00	2.00	2.00	3.00
E	31	13.90	17.40	25.40	44.90
E	32	10.90	11.40	14.40	23.90
	<i>J</i>	10.50	11.40	17.70	20.00

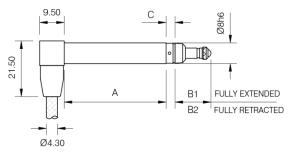


6mm dia body Spring Push (D6P2)



Feather Touch Spring Push DT/S

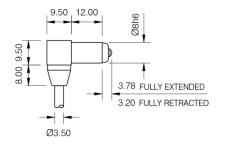
	DTR/2/S	DTR/5/S	DTR/10/S	DTR/20/S
Α	33.50	52.50	76.50	113.50
С	2.00	2.00	2.00	3.00
B1	13.90	17.40	25.40	33.90
B2	10.90	11.40	14.40	12.90





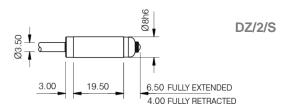


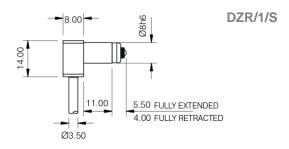
Ultra Short Spring Push (DP/0.5/S)

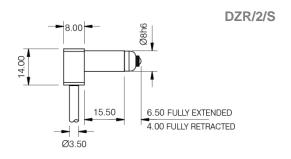


Ultra Short Spring Push (DZ/S)







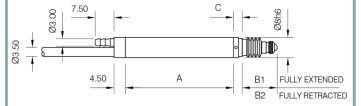






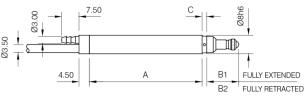
Pneumatic Push DP/P

	DP/2/P	DP10/2/P	DP/5/P	DP/10/P	DP/20/P
Α	52.50	84.00	71.00	96.00	127.00
С	2.00	2.00	1.00	2.00	3.00
B1	13.90	25.40	17.40	25.40	44.90
B2	10.90	10.90	11.40	14.40	23.90



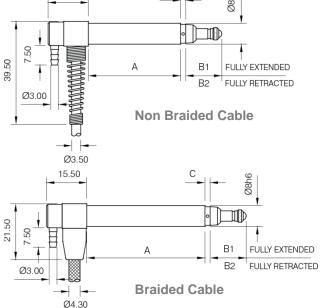
Feather Touch Pneumatic Push DT/P

	DT/2/T	DT/5/T	DT10/T	DT20/T
Α	52.50	71.00	96.00	127.00
С	2.00	2.00	2.00	3.00
B1	13.90	17.40	25.40	33.90
B2	10.90	11.40	14.40	12.90



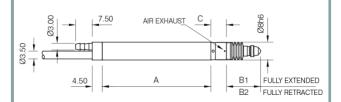
Right Angled Pneumatic Push (DTR/P) 90° output

	DTR/2/P	DTR/5/P	DTR/10/P	DTR/20/P
Α	38.50	57.50	82.50	113.50
С	2.00	2.00	2.00	3.00
B1	13.90	17.40	25.40	33.90
B2	10.90	11.40	14.40	12.90
1	5.50	C	▲ Ø8h6	

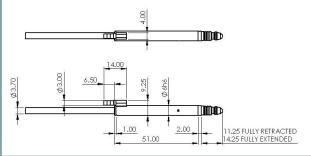


Gaiter Independent Pneumatic Push (DJ/P) 90° output

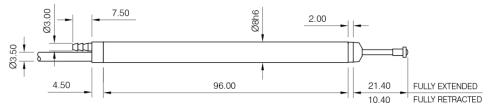
	DJ/2/P	DJ10/2/P	DJ/5/P	DJ/10/P
Α	52.00	84.00	71.00	96.00
С	7.00	7.00	7.00	7.00
B1	15.40	26.90	18.90	26.90
B2	12.40	15.90	12.90	15.90



Gaiter Independent 6mm dia body Pneumatic (D6J/2/P)



Ultra Feather Touch Pneumatic Push



For 3D drawings, please contact sales.solartronmetrology@ametek.co.uk

United Kingdom - Head Office

Solartron Metrology Steyning Way Bognor Regis West Sussex PO22 9ST

Tel: +44 (0) 1243 833333 Fax: +44 (0) 1243 833322

Sales. solar tron metrology@ametek.com

France

Solartron Metrology Rond-point de l'Espine des Champs Buroplus - Bat. D Elancourt 78990 Tel: +33 (0)1 30 68 89 50 Fax: +33 (0)1 30 68 89 59 france.solartronmetrology@ametek.com

Germany

Ametek GmbH Solartron Metrology Division Rudolf-Diesel-Strasse 16 40670 Meerbusch Tel: +49 (0) 2159 9136 500 Fax: +49 (0) 2159 9136 505 vertrieb.solartron@ametek.de

Brazil

Ametek do Brasil, Ltda Rod. Eng Ermenio de Oliveira Penteado, Km 57, SP75 Bairro Tombadouro 13337-300, Indaiatuba, SP, Brazil Tel: +55 19 2107 4126

India

Ametek Instruments India Private Limited 1st Floor, Left Wing Prestige Featherlite Tech Park Plot #148, EPIP II Phase Whitefield, Bengaluru 560 066 Karnataka, India Tel: +91 80 6782 3200 Fax: +91 80 6782 3232

USA

Solartron Metrology USA Central Sales Office 915 N.New Hope Road, Suite C Gastonia, NC 28054 Tel: +1 800 873 5838 Fax: +1 704 868 8466 usasales.solartronmetrology@ametek.com

China

AMETEK Commercial Enterprise (Shanghai) Co. Ltd No. 155 Puhui Road Ju Ting Economic Development Zone Shanghai 200131, China Tel: +86 215763 2509 Fax: +86 21 5866 0969 Ext. 261/262 china.solartronmetrology@ametek.com



Offices worldwide Agent and distributor details available at www.solartronmetrology.com





Q09540

Solartron pursues a policy of continuous development. Specifications in this document may therefore be changed without notice.





SCIGATE AUTOMATION (S) PTE LTD

No.1 Bukit Batok Street 22 #01-01 Singapore 659592

Tel: (65) 6561 0488 Fax: (65) 6562 0588

Email: sales@scigate.com.sg Web: www.scigate.com.

Business Hours: Monday - Friday 8.30am - 6.15pm

