



Precision Driven

OFFICESSI 100 & SI 200

Single and Dual Channel systems for easy connections into PLC or Automation

Description

Solartron Metrology, the world leader in linear measurement innovation, introduces two new Orbit®3 based systems for easy, low cost connections into PLCs and process control systems. The SI 100 is a single channel, stand alone system, while the SI 200 also connects to an Orbit®3 probe for a two channel reading.

Features

Integral Readout with colour LCD Display and keypad.

Set tolerance and process limits via keypad

Detachable probe plug on housing for easy installation. (Gauging probes, Block Gauges & Flexures only)

Replace probe with no calibration or reprogramming

Modbus output (RTU or ASCII) over RS485 or RS232

Programmable discrete I/O (4 inputs, 3 outputs)

Multiple formulas available for SI 200 (A+B, A-B, etc.)

Available with all Solartron Gauging probes, Displacement sensors, Orbit LT, and LTH.

SI 200 can stack laser with gauging probe or displacement sensor.

24V DC Power Supply





Precision. Quality. Reliability





SI 100 Applications



Simple height check measurement to PLC via MODBUS

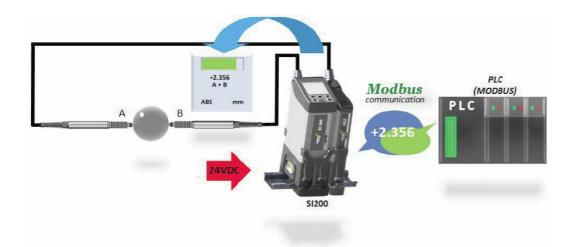






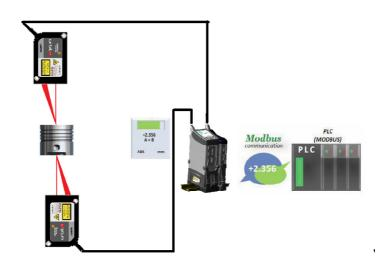


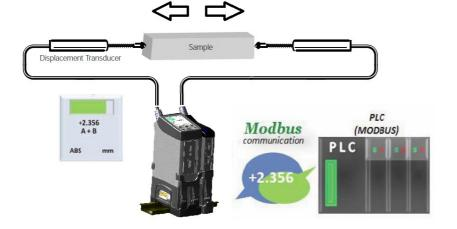
SI 200 Applications



Simple diameter check

Use 2 Orbit LT Lasers for piston height check





Use 2 S-Series Transducers to monitor a sample under strain





Pin Configuration

12	Input 4
11	Input 3
10	Input 2
9	Input 1
8	Output Supply In
7	Output 3
6	Output 2
5	Output 1
4	Modbus B (RS485 or RS232)
3	Modbus A (RS485 or RS232)
2	0V Power in Return
1	18-32 V DC Power In





- · Output pins can be Active Hi or Active Lo and set to NPN, PNP or Logic
- DIN Rail mount
- Input pins are programmable (typical functions: Zero, Print, Preset)

Serial Output Options

The SI 100 and SI 200 have a standard Modbus interface (RTU or ASCII). However, pins 3 & 4 can also be configured as an ASCII Serial Interface mode, allowing the user to select from several different protocols, including compatibility with Solartron's SI 1500, SI 3500 and C55.

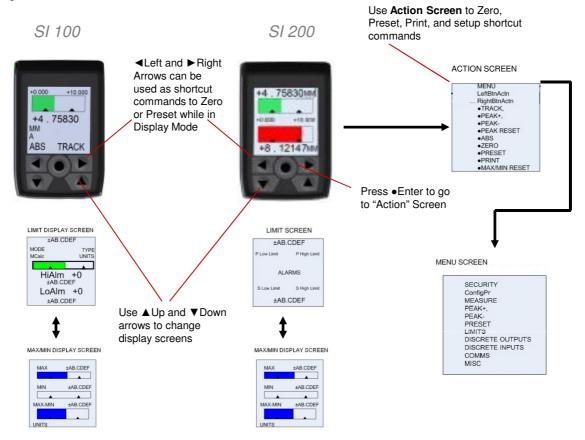
Accessories

+24V Power Block with Mains Leads. Available with UK, EU, and US plugs Spare T-con Mounts USB to Mini-USB cable for PC connection



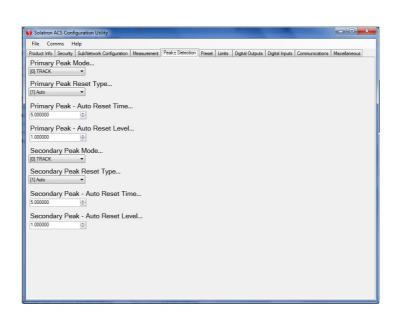


Display and Interface



Configurator Software

Connect SI 100/200 to PC via Mini-USB to USB cable. Then use Solartron provided software to configure unit, and backup settings to PC file!







Orbit ACS Digital Gauging Probes (with connector between probe and electronivs module) Product

Spring Push Axial Cable	SlxxxP/1/S	SlxxxP/2/S	SlxxxP/5/S	SlxxxP/10/S	SlxxxP/20/S	Slxxx6P/2/S
Spring Push Radial Cable	SlxxxPR/1/S	SkxxPR/2/S	SlxxxPR/5/S	SlxxxPR/10/S	SlxxxPR/20/S	N/A
Pneumatic Axial Cable	N/A	SlxxxP/2/P	SlxxxP/5/P	SkxxP/10/P	SlxxxP/20/P	N/A
Pneumatic Radial Cable	N/A	SlxxxPR/2/P	SlxxxPR/5/P	SlxxxPR/10/P	SkxxPR/20/P	N/A
Measuring Range (mm)	1	2	5	10	20	2
Body Diameter			8h6	-		6h6

Note SIxxx can be either SI100 or SI200

Performance

Accuracy (% of Reading) ¹	0	.2	0.15			0.2
Repeatability µm ²			0.	15		
Resolution µm -user selectable	<0	.01	<0	.05	<0.1	<0.01
Alarm Outputs - selectable High, OK, Low	3 outputs either NPN, PNP, logic Programable Active Hi or Lo					
Discrete Inputs - user selectable	eg. Print, Zero, Preset (see manual for other options)					
Update Rate for I/O discretes (ms)		5				
Bandwidth of Electronics (Hz) - user selectable	460, 230, 115, 58, 29, 14, 7,4					
Communications Interface Protocol	MODBUS (RTU or ASCII) or Solartron Serial Formats			nats		
Communications Interface Hardware	RS485 or RS232 (User selectable) Up to 115,200 Bauc		Baud			
Update Rate for Serial Data (ms)			2	25		
Pre Travel (mm)			0.	15		
Post Tavel (mm)	0.35		0.	85		0.35
Tip Force (N) at Middle of Range ±20%						
Spring Push	0.7					
Pneumatic at 0.4 bar	N/A	0.8	0.85	0	.7	N/A
Pneumatic at 1 bar	N/A 2.8 2.5		.5	N/A		

Environmental

Sealing for Probe	IP65 with gaiter or IP50 without gaiter
Sealing for Probe Interface Electronics	Top and Front: IP41, Rear: IP20, In line connector: IP67
Storage Temperature (°C)	-20 to +70
Probe Operating Temperature with Gaiter (°C)	+5 to +80
Probe Operating Temperature without Gaiter (°C)	-10 to +80
Electronics Operating Temperature (°C)	0 to 60
EMC	Emissions EN61000-6-3, EN61326
	Immunity EN61000-6-2, EN61326
Power	18 to 32 VDC @ 0.07A typical

Material

Probe Body	Stainless Steel
Probe Tip (options)	Nylon, Ruby, Silicon Nitride, Tugsten Carbide
Gaiter (standard)	Fluoroelastomer
Cable	PUR
Electronics Module	ABS

- [1] Accuracy 0.1µm or % reading, whichever greater
- [2] Obtained by repeated operation against a carbide target with side load applied to bearing





Instrumentation Functionality Measurement

Micasarcinent	
Measurement Modes - SI100	A, MAX-MIN
Measurement Modes - SI200	A,B, A+B, A-B, (A+B)/2, (A-B)/2, MAXA-MINA, MAXB-MINB
Measurement Types	Track, Peak+, Peak-
Measurement Modes	Absolute, Zero (tare), Preset
Measurement Units	mm, inches or mils
Display	
Analogue	Bar representing reading
Digital	Digital up to 5 decimal places mm (6 for inches)
Warnings	Red bar and red digital reading indicates measurment outside of limits
Keypad	
Type	Sealed Membrane

The SI 100 and SI 200 can also be ordered connected directly to the digital gauging probe for higher accuracy.

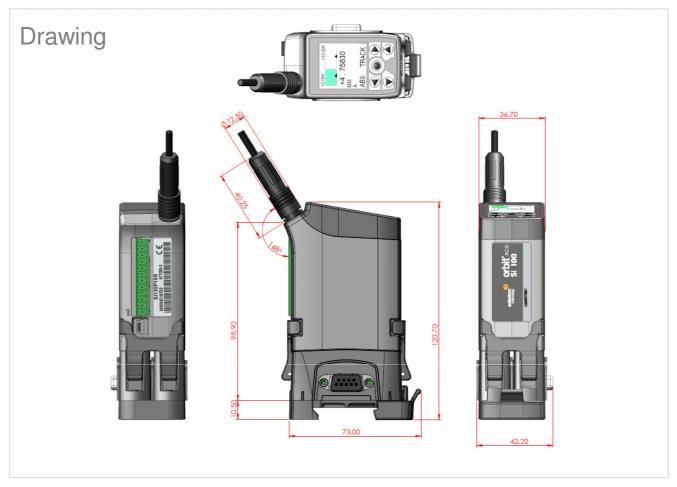
The SI100 and SI200 can also be ordered with the connector between the digital gauging probe and the Electronics Module placed in line along the cable.

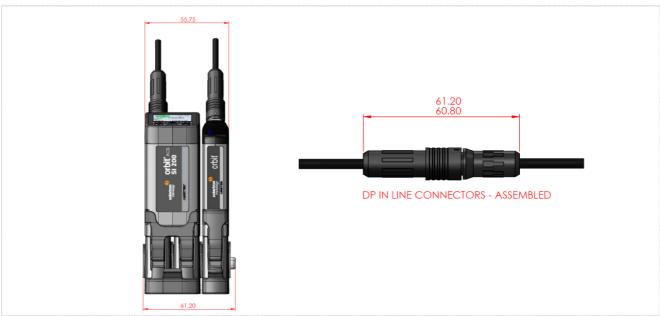
Performance specifications will vary if the SI100 or SI200 is supplied connected to other transducers or laser products – see the Solartron website or contact your local sales office/distributor for further information.





Precision Driven









SCIGATE AUTOMATION (S) PTE LTD

No.1 Bukit Batok Street 22 #01-01 Singapore 659592

Tel: (65) 6561 0488 Fax: (65) 6562 0588
Email: sales@scigate.com.sg Web: www.scigate.com.sg

Business Hours: Monday - Friday 8.30am - 6.15pm

United Kingdom - Head Office

Solartron Metrology Steyning Way Bognor Regis West Sussex PO22 9ST

Tel: +44 (0) 1243 833333 Fax: +44 (0) 1243 833322

Sales. solar tron metrology@ametek.com

France

Solartron Metrology Rond-point de l'Espine des Champs Buroplus - Bat. D Elancourt 78990 Tel: +33 (0)1 30 68 89 50 Fax: +33 (0)1 30 68 89 59 france.solartronmetrology@ametek.com

Germany Ametek GmbH

Solartron Metrology Division Rudolf-Diesel-Strasse 16 40670 Meerbusch Tel: +49 (0) 2159 9136 500 Fax: +49 (0) 2159 9136 505 vertrieb.solartron@ametek.de

Brazil

Ametek do Brasil, Ltda Rod. Eng Ermenio de Oliveira Penteado, Km 57, SP75 Bairro Tombadouro 13337-300, Indaiatuba, SP, Brazil Tel: +55 19 2107 4126

India

Ametek Instruments India Private Limited 1st Floor, Left Wing Prestige Featherlite Tech Park Plot #148, EPIP II Phase Whitefield, Bengaluru 560 066 Karnataka, India Tel: +91 80 6782 3200 Fax: +91 80 6782 3232

USA

Solartron Metrology USA Central Sales Office 915 N.New Hope Road, Suite C Gastonia, NC 28054 Tel: +1800 873 5838 Fax: +1704 868 8466 usasales.solartronmetrology@ametek.com

China

No.1 AMETEK Road
Ju Ting Economic Development Zone
Shanghai 201615
Tel: +86 21 5763 2509
Fax: +86 21 5866 0969 Ext. 261/262
china.solartronmetrology@ametek.com

AMETEK Commercial Enterprise (Shanghai) Co. Ltd



Precision Driven

Offices worldwide Agent and distributor details available at www.solartronmetrology.com





Q 09540

Solartron pursues a policy of continuous development. Specifications in this document may therefore be changed without notice.

