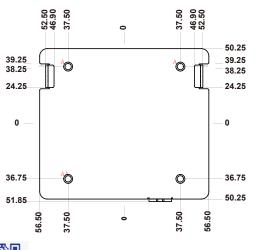
Winmate VESA Bracket Mounting Kit

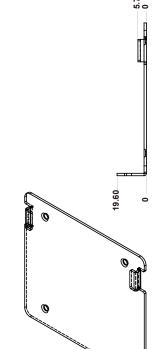
(For S-Series HMI:

- W10ID3S-PCH1
 W10ID3S-PCH1-PoE
- W10FA3S-PCH2AC-PoE
 W10FA3S-PCH2-PoE

Mechanical Drawing:

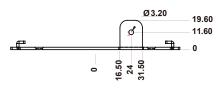
Model Name: PCVB-V1 Part Number: 99KK00A0000B











How to use Winmate VESA Bracket Mounting Kit?



Screw VESA bracket to the fixture (ex. wall) with four M4 x 5 mm flathead screws.

Place the device on the VESA bracket.

NOTE:

Please notice that both hooks on bracket should lock the notches on the back cover of the device.

Secure the device from the bottom with one M3 x 4 mm flathead screw.

