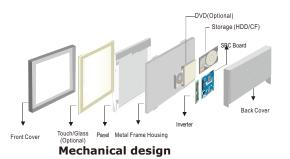
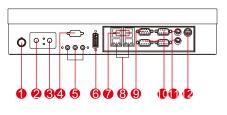
# R15ID7T-CHC3HB 15" Panel PC (Intel® Atom Dual Core D2550+NM10 Platform)







Fully Integrated I/O

7. USB 1. Brightness Adjustment Knob 2. Power On Button

8. LAN

3 Power Reset Button 4. RS-232 Conn.(Optional)

9 VGA 10. RS-232 Conn.


5. Audio Jack 6. DVI (Optional)

11. PS/2 12. DC-IN Power Jack

### Chassis

## SIDE VIEW





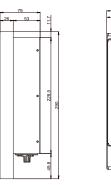
# FRONT VIEW

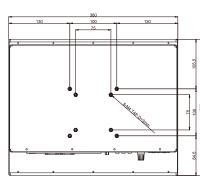
.000

•

**Dimensions** SIDE VIEW









**BOTTOM VIEW** 

Default setting:RS232

 ${\it Measurements\ shown\ in\ mm}$ 

Tolerance of all dimensions is shown as follow 0~30 mm ± 0.1 mm.

 $30\sim\!50~mm\pm0.15~mm,50\sim\!120~mm\pm0.2~mm$  , above 120 mm  $\pm$  0.25mm Note: this is a simplified drawing and some components are not marked in detail.

Please contact our sales representative if you need further product information.

### Specifications

: Intel® Atom Dual Core D2550 1.86GHz Processor

: DDR3 1066 MHz SO-DIMM Slot, Max. 4GB Memory Slot

System Chipset: NM10 : 2 x SATA IDE/SATA

: Dual Broadcom BCM57780 GbE controller LAN

: Realtek ALC886 HD Audio Codec Audio Codec

## Input / Output:

Serial Ports :2 x RS232, 1 x RS232/422/485 **USB Ports** :4 x USB Type-A Receptacle

:2 x PS/2 Keyboard / Mouse

Ethernet :2 x RJ45-10/100/1000 Mbps

VGA :1 x VGA (female)

Audio :Line-out, Line-in, Mic in

2 x Mini PCIe (1 for WiFi, 1 for 3G Module), 1 x PCI
\* A customized housing is needed if you would like to have the PCI expansion

: 12V DC IN (Lockable Power Jack) Power Input

: 43W (typ.)(Max.backlight & high CPU load) Power Consumption

 External Adapter : 110~230V Ac-in Power Adapter

: 15" TFT Size/Type : 1024 x 768 Resolutions : 800 cd/m<sup>2</sup> (typ.) Brightness

: 700 : 1(typ.) Contrast Ratio

: -80~80 (H); -70~70 (V) Viewina Anale : 16.2M (8 bit) / 262K (6 bit) Max. Colors

Operating Temperature  $0^{\circ}$ C to  $45^{\circ}$ C

Operating Humidity 30% to 90% (non condensing)

Support Windows 7 embedded / Windows XP embedded

### Order Options:

Mechanical: Chassis

: 5-Wires Resistive(Optional) Touch

Storage: 2.5" HDD/ 2.5" SSD : DDR3 1066 Max 4GB RAM

: Windows 7 embedded / Windows XP embedded

(Optional) (A customized housing is needed if you have demands of SAW/IR/IT/SC touch)









SCIGATE AUTOMATION (S) PTE LTD

No.1 Bukit Batok Street 22 #01-01 Singapore 659592 Tel: (65) 6561 0488 Fax: (65) 6562 0588 Email: sales@scigate.com.sg Web: www.scigate.com.sg

Business Hours: Monday - Friday 8.30am - 6.15pm