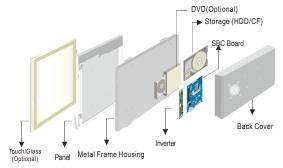
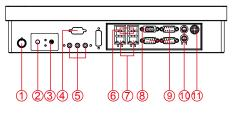
W15IH7T-OFA2 15.6" Panel PC (Intel®4th Generation Core™ i5 Platform)

Mechanical Design







1. Brightness Adjustment Knob 7. RJ-45 2. Power On Button 8. VGA Out

3. Power Reset Button4. RS-232 Conn. (Optional)10. PS/2

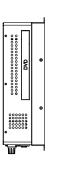
5. Audio Jack 11. DC-IN Lockable Power Jack

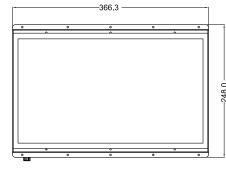
Open Frame

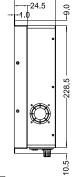
Modularized Construction

FRONT VIEW

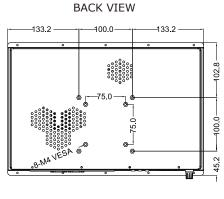


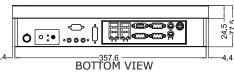






SIDE VIEW





* Measurements shown in mm * Tolerance of all dimensions is shown as follow $0 \sim 30$ mm ± 0.1 mm, $30 \sim 50$ mm ± 0.15 mm, $50 \sim 120$ mm ± 0.2 mm, above 120 mm ± 0.25 mm * Note: this is a simplified drawing and some components are not marked in detail. Please contact our sales representative if you need further product information.

Specifications

System

: Intel 4th[®] Generation Core[™] i5-4200M

3.1GHz Processor

Memory Slot : 2 x SO-DIMM, Max 16GB DDR3L 1333/1600

System Chipset : Intel® QM87 Chipset

DE/SATA : 2XSATA III

LAN : Intel[®] Ethernet Controller I211-AT +
Intel[®] Gigabit Ethernet PHY I218-LM

Audio Codec : Realtek ALC886 HD Audio Codec

Input / Output

• Serial Ports : 2 x RS232, 1 x RS232/422/485

USB Ports : 4 x USB 3.0
 Keyboard / Mouse : 2 x PS/2

• Ethernet : 2 x RJ45-10/100/1000 Mbps

VGA : 1 x VGA (female)Audio : Line-out, Line-in, Mic in

Default setting:RS232

Evnansion Slot

2 x Mini PCIe (1 for WiFi, 1 for 3G Module), 1 x PCI

* A customized housing is needed if you would like to have the PCI expansion

Power Specifications

Power Input
 Power Consumption
 12V DC IN (Lockable Power Jack)
 58W (typ.)(Max.backlight & high CPU load)

Accessories

• External Adapter : 110~230V Ac-in Power Adapter

Panel Spec

 Size/Type
 : 15.6" TFT LCD

 Resolutions
 : 1366 x 768

 Brightness
 : 300 cd/m² (typ.)

 Contrast Ratio
 : 500 : 1 (typ.)

• Viewing Angles : -85~85(H);-80~80(V)

Max Colors : 16.7M

Environment Considerations

ullet Operating Temperature : 0 deg.C to 45deg.C

Operating Humidity : 30% to 90% (non condensing)

OS BSP / Driver Support

 Support Windows 7 / Windows 8 Embedded / Windows 10 IoT Enterprise

Order Options

Mechanical : Open Frame Stora
Touch : 5-Wires Resistive(Optional) RAM

Storage: 2.5" HDD/ 2.5" SSD RAM : DDR3L 1333/1600 MAX

16GB

OS : Windows 7 / Windows 8 Embedded / Windows 10

(A customized housing is needed if you have demands of SAW/IR/IT/SC touch)

IOT Enterprise









SCIGATE AUTOMATION (S) PTE LTD
No.1 Bukit Batok Street 22 #01-01 Singapore 659592